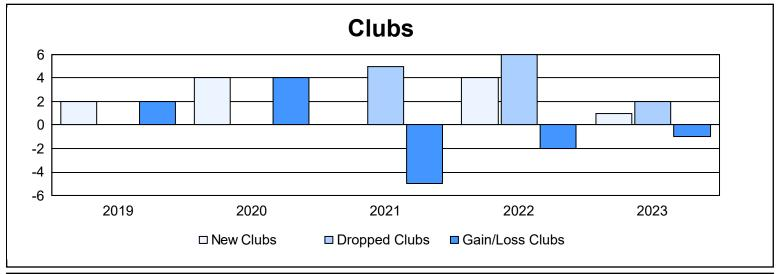
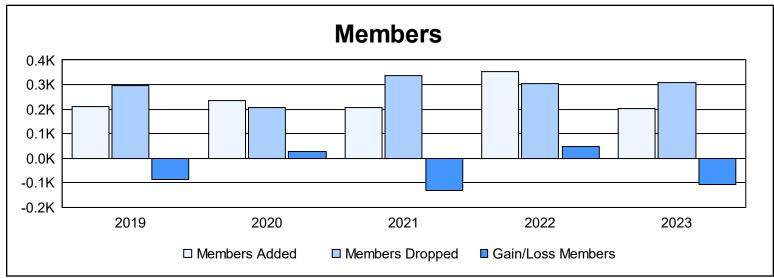
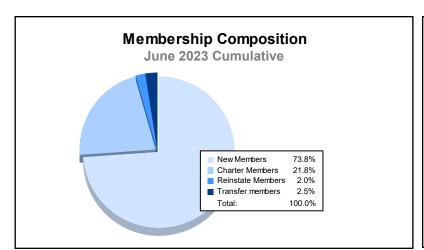
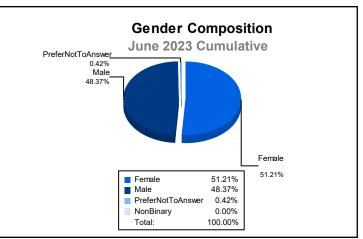
District LD 5 As of June 2023 Cumulative

Year	New Clubs	Dropped Clubs	Gain/ Loss Clubs	New Members	Charter Members	Reinstate Members	Transfer Members	Total Member Added	Total Members Dropped	Gain/ Loss Members
2018-2019	2	0	2	139	51	10	11	211	298	-87
2019-2020	4	0	4	107	94	12	21	234	208	26
2020-2021	0	5	-5	133	13	60	2	208	338	-130
2021-2022	4	6	-2	168	133	40	10	351	305	46
2022-2023	1	2	-1	149	44	4	5	202	310	-108
Average	2	3	0	139	67	25	10	241	292	-51









MBR0065 Page 2 of 2 8/7/2023 3:46:15PM